1700D SERIES COUPLERS

OPW Kamvalok® Dry Disconnect Couplings are considered the standard of the industry. Used at liquid transfer points where product loss could occur, OPW Kamvaloks® provide a reliable solution to prevent spillage during connection or disconnection.

OPW Kamvalok® Dry Disconnect Couplings are used by manufacturers of paint, lacquers, inks, adhesives, fatty acids, pharmaceuticals, liquid soaps, and many other liquid products. They are particularly well suited for handling petroleum products, solvents, ag-chemicals, vegetable oils, detergents and many acids and caustics.

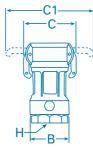
Benefits

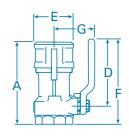
- **Spill Protection** Helps to reduce the hazards involved in the connection/disconnection process of transferring hazardous materials.
- Provides For Total Closed-Loop Loading Capabilities – When used with the OPW 2173N Vapor Recovery Dry Disconnect coupling protects people and property from dangerous and potentially costly exposure by keeping hazardous liquids and vapors in-line and out of the environment.
- Dual Protection OPW Kamvaloks® provide automatic closure from both directions – the coupler and the adaptor.
- Ease of Use The simple connection and disconnection design and lever actuated internal poppet configuration makes this the first choice for liquid transfer operations.

Features

- Manufactured in compliance with the highest quality standards of design, materials and construction.
- Cam and Groove Design The cam and groove design makes connection and disconnection smooth and easy.
- Lever Actuation The open/close lever action helps to ensure that liquid flow can only begin once the coupling and adaptor are securely coupled. The lever provides for smooth opening and closing even for high pressure applications.
- 360° Orientation The coupling can be connected in any orientation onto the adaptor.







Dimensions

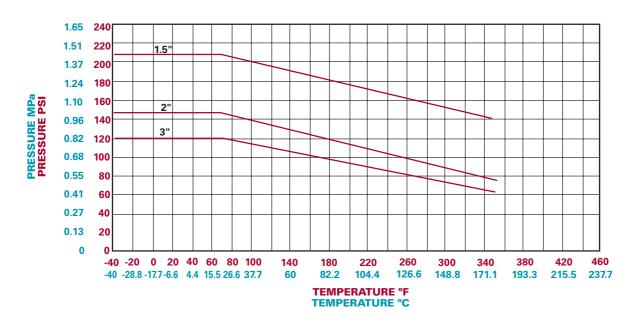
SIZI	E IN INCHES (Nominal)	3/4"	1 1/2"	2"	3"
Α	Length of Body	5-3/8"	6-25/32"	7-9/32"	9-3/4"
В	Diameter of Body	1-7/8"	2-15/16"	3-33/64"	5-1/2"
С	Distance across Cam Arms – closed	2-3/4"	3-15/16"	4-5/16"	7-21/32"
C1	Distance across Cam Arms – open	4-7/8"	8-1/16"	8-9/16"	15-1/4"
D	Centerline of Stem to end of Lever	3-1/8"	6"	6-1/16"	7-1/4"
E	Diameter of Coupler End	1-7/8"	2-15/16"	3-1/8"	5-1/2"
F	Length, Pipe End to end of Lever	NA	7-1/2"	7-11/16"	9-3/4"
G	Centerline of Coupler to outside of Lever	2-1/8"	3-17/32"	3-17/32"	5-3/8"
Н	Pipe Thread (NPT)	3/4"	1-1/2"	2"	3"

Ordering Specifications

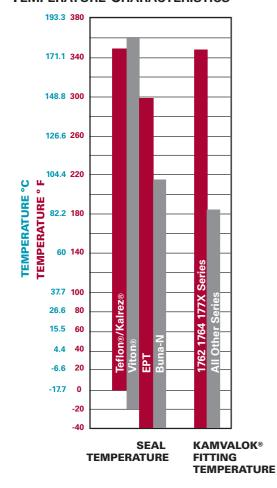
COUPLER	CONFIGURATION	O-RING SEAL	COUPLER TYPE	CONSTRUCTION MATERIAL	SIZE	STYLE
SERIES 17	1 – Aluminum Body, Plated Steel Internals 6 – Aluminum Body Stainless Steel Internals, 7 – Stainless Steel Body, Stainless Steel Internals	1 - Buna-N 2 - Viton®-A 3 - TFE/Silicone Core/Chemraz® 4 - EPT 6 - Chemraz® 7 - TFE/Viton® Core/Chemraz® 9 - Viton®-B		AL – Aluminum Body SS – Stainless Steel	15-1 1/2" FNPT 20-2" FNPT 30-3" FNPT	A - 150 lb. Flange GL-Greaseless KG-Krytox Grease KL- Keylok P - Sanitary Triclamp T - 300 lb. Flange
			1			

1700D SERIES & D2000™ SERIES

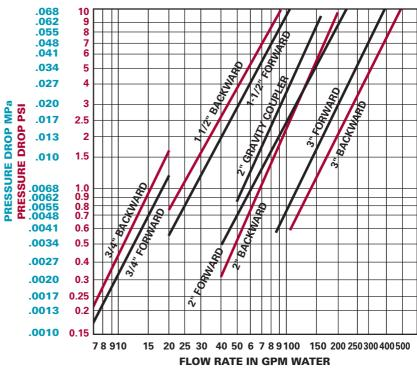
PRESSURE CHARACTERISTICS



TEMPERATURE CHARACTERISTICS



FLOW CHARACTERISTICS



LEGEND:

Forward Flow From Coupler Through Adaptor
 Backward Flow From Adaptor Through Coupler

NOTE: For flow information on specific chemicals or liquid products, contact your OPW Representative or Factory Technical Customer Service.

IMPORTANT: OPW products should be used in compliance with applicable federal, state, provincial, and local laws and regulations. Product selection should be based on physical specifications and limitations and compatibility with the environment and materials to be handled. OPW MAKES NO WARRANTY OF FITNESS FOR A PARTICULAR USE. All illustrations and specifications in this literature are based on the latest product information available at the time of publication. OPW reserves the right to make changes at any time in prices, materials, specifications and models and to discontinue models without notice or obligation.